

Digital industrial cameras

Capture the essential.



Inspired by nature – our technology as evolution.



The human eye can discern about 100 shades of gray. Our cameras can distinguish more than 4,000.

We can see no more than 16 individual images per second, but our cameras can capture more than 1,000.

Our cameras never get tired.

Machine vision with expertise and passion.

Baumer is a global leader in sensor solutions for factory and process automation. More than 2,700 employees in 39 subsidiaries in 19 countries are at your service across the globe.

Industrial image processing is an important business for us. Leading in innovation, we have been providing high-performance digital cameras for PC-based image processing systems and intuitive vision sensors for over 20 years.

Merging cutting-edge technologies with customer-focused consultancy has made us a premier global provider of high-quality industrial cameras. Our customers benefit from a diverse portfolio of sophisticated products for many different applications across varied industries. We are committed to long-term availability of our cameras to make sure our customers will obtain a high return on their investments in vision systems.

We develop customer-focused products, anticipate trends and shape the market by pointing the way with technology innovations. We put a particular emphasis on high performance, outstanding quality and durability as well as easy system integration.

Where standard products come to their limits, we develop market-oriented, customized components in close cooperation with our customers. The result: Your decisive competitive edge.

High-performance industrial cameras.

High frame rates, exceptional image quality and ease of integration — that's what our industrial cameras stand for.

Featuring industrial designs, cutting-edge sensors, and clever solutions, our cameras provide the basis for precise and long-term stable image evaluation to allow you to successfully complete your inspection tasks.

The large selection of different cameras offers the right model for each industry and application. From cost-effective entry-level models to perfectly optimized standard cameras up to high-performance industrial cameras with maximum performance for the highest demands.
















CX series

Latest global and rolling shutter CMOS cameras for the detection and evaluation of fast processes.

With the high-performance CX cameras you can rely on the most current Sony® Pregius™ and STARVIS® CMOS sensor generations as well as ON Semiconductor® PYTHON, for the future-ready implementation of your applications.

In addition to many standard versions with an extensive range of functions, we offer you camera models with Precision Time Protocol (PTP) for precise time synchronization in Ethernet networks, with polarization sensor for the complete detection of the linear polarization state of surfaces, as well as global shutter, rolling shutter, or global reset shutter. Thanks to this great variety, you will be sure to find the right camera for each of your applications.



Technical highlights

- **Exposure times from 1 μs**
- Opto-decoupled inputs and outputs with automation voltage levels
- Burst Mode and integrated image memory for cost-sensitive applications
- GigE power supply: external 12 24 V or PoE

- Extensive scope of application thanks to a large variety of the latest CMOS sensor models
- With 1000 frames/s in Burst Mode and ROI you can reliably capture fast applications
- Up to 20 megapixel in a compact 29 × 29 mm housing, easily and flexibly integrated in tight installation settings
- Flexible application potential with temperature range from 0 °C to 65 °C

	Model	Mono Color	Sensor Ty	ype	Sensor	Resolution [px]	Pixel Size [µm]	Full Fram	nes [fps] 1)
GigE Vision®	VCXG-02	M C	1/4" CN	MOS	PYTHON300	640 × 480	4.8 × 4.8	573	403
$29 \times 29 \times 49 \text{ mm}$	VCXG-04	M C	1/2.9" CM	MOS	IMX287	720 × 540	6.9 × 6.9	441	318
	VCXG-13	M C	1/2" CM	MOS	PYTHON1300	1280 × 1024	4.8 × 4.8	146	94
	VCXG-15	M C	1/2.9" CM	MOS	IMX273	1440 × 1080	3.45 × 3.45	121	79
	VCXG-23	M C	1/1.2" CM	MOS	IMX174	1920 × 1200	5.86 × 5.86	82	53
	VCXG-24	M C	1/1.2" CM	MOS	IMX249	1920 × 1200	5.86 × 5.86	38	38
	VCXG-25	M C	2/3" CM	MOS	PYTHON2000	1920 × 1200	4.8 × 4.8	59	53
	VCXG-32	M C	1/1.8" CM	MOS	IMX265	2048 × 1536	3.45 × 3.45	56	39
	VCXG-51	M C	2/3" CM	MOS	IMX264	2448 × 2048	3.45 × 3.45	35	24
	VCXG-53	M C	1" CM	MOS	PYTHON5000	2592 × 2048	4.8 × 4.8	28	23
	VCXG-91	M C	1" CN	MOS	IMX267	4096 × 2160	3.45 × 3.45	21	13
	VCXG-124	M C	1.1" CM	MOS	IMX304	4096 × 3000	3.45 × 3.45	15	9
Polarization	VCXG-50MP	M -	2/3" CM	MOS	IMX250MZR	2448 × 2048	3.45 × 3.45	35	24
Rolling shutter	VCXG-22.R	M C	1/2" CM	MOS	IMX290	1920 × 1080	2.9 × 2.9	89	58
and global reset	VCXG-65.R	M C	1/1.8" CM	MOS	IMX178	3072 × 2048	2.4 × 2.4	29	19
shutter	VCXG-125.R	M C	1/1.7" CM	MOS	IMX226	4000 × 3000	1.85 × 1.85	15	10
	VCXG-201.R	M C	1" CN	MOS	IMX183	5472 × 3648	2.4 × 2.4	9	6
Precision Time	VCXG-15.PTP	M C	1/2.9" CM	MOS	IMX273	1440 × 1080	3.45 × 3.45	121	79
Protocol IEEE 1588	VCXG-32.PTP	M C	1/1.8" CM	MOS	IMX265	2048 × 1536	3.45 × 3.45	56	39
	VCXG-51.PTP	M C	2/3" CN	MOS	IMX264	2448 × 2048	3.45 × 3.45	36	24
	VCXG-124.PTP	M C	1.1" CN	MOS	IMX304	4096 × 3000	3.45 × 3.45	15	9
USB3 Vision [™]	VCXU-02	M C	1/4" CN	MOS	PYTHON300	640 × 480	4.8 × 4.8	892	891
$29 \times 29 \times 38 \text{ mm}$	VCXU-04	M C	1/2.9" CN	MOS	IMX287	720 × 540	6.9 × 6.9	434	430
	VCXU-13	M C	1/2" CM	MOS	PYTHON1300	1280 × 1024	4.8 × 4.8	222	222
	VCXU-15	M C	1/2.9" CM	MOS	IMX273	1440 × 1080	3.45 × 3.45	226	224
	VCXU-23	M C	1/1.2" CM	MOS	IMX174	1920 × 1200	5.86 × 5.86	165	159
	VCXU-24	M C	1/1.2" CM	MOS	IMX249	1920 × 1200	5.86 × 5.86	38	38
	VCXU-25	M C	2/3" CM	MOS	PYTHON2000	1920 × 1200	4.8 × 4.8	167	167
	VCXU-31	M C	1/1.8" CM	MOS	IMX252	2048 × 1536	3.45 × 3.45	120	114
	VCXU-32	M C	1/1.8" CM	MOS	IMX265	2048 × 1536	3.45 × 3.45	55	55
	VCXU-50	M C	2/3" CM	MOS	IMX250	2448 × 2048	3.45 × 3.45	77	73
	VCXU-51	M C	2/3" CM	MOS	IMX264	2448 × 2048	3.45 × 3.45	35	35
	VCXU-53	M C	1" CN	MOS	PYTHON5000	2592 × 2048	4.8 × 4.8	73	
	VCXU-91	M C	1" CN	MOS	IMX267	4096 × 2160	3.45 × 3.45	32	32
	VCXU-123	M C	1.1" CM	MOS	IMX253	4096 × 3000	3.45 × 3.45	31	29
	VCXU-124	M C	1.1" CM	MOS	IMX304	4096 × 3000	3.45 × 3.45	29	28
Polarization	VCXU-50MP	M -	2/3" CM	MOS	IMX250MZR	2448 × 2048	3.45 × 3.45	77	73
Rolling shutter	VCXU-22.R	M C	1/2" CM	MOS	IMX290	1920 × 1080	2.9 × 2.9	60	138
and global reset	VCXU-65.R	M C	1/1.8" CM	MOS	IMX178	3072 × 2048	2.4 × 2.4	47	47
shutter	VCXU-125.R	M C	1/1.7" CM	MOS	IMX226	4000 × 3000	1.85 × 1.85	31	29
	VCXU-201.R	M C	1" CN	MOS	IMX183	5472 × 3648	2.4 × 2.4	20	15

 $^{^{\}scriptscriptstyle{1)}}$ GigE Vision®: Burst Mode (image acquisition in the camera's internal memory) | interface



CX.I cameras

Extra power for added performance in demanding applications.

Thanks to their clever design and practical functional properties, the robust CX.I cameras offer extra power for your applications a high operating temperature range, vibration and shock resistance, hard-anodized housings, as well as 4 power outputs with integrated lighting controller for the easy and cost-effective control of external lightings.

Technical highlights

- Hard-anodized surface
- X-coded M12 connector and PoE
- Vibration 10 g and shock 100 g
- 4 power outputs with max. 120 W (max. 48 V / 2.5 A)

Model



Resolution [px]	Pixel Size [µm]	Full Frames [fps] 1)
1280 × 1024	4.8 × 4.8	146 94
1440 × 1080	3.45 × 3.45	121 79
1920 × 1200	4.8×4.8	59 53
2048 × 1536	3.45 × 3.45	56 39
2448 × 2048	3.45×3.45	35 24

GigE Vision®	VCXG-13.I	M C	1/2"	CMOS	PYTHON1300	1280×1024	4.8×4.8	146 94
$40 \times 40 \times 51 \text{ mm}$	VCXG-15.I	M C	1/2.9"	CMOS	IMX273	1440 × 1080	3.45×3.45	121 79
	VCXG-25.I	M C	2/3"	CMOS	PYTHON2000	1920 × 1200	4.8 × 4.8	59 53
	VCXG-32.I	M C	1/1.8"	CMOS	IMX265	2048 × 1536	3.45×3.45	56 39
	VCXG-51.I	M C	2/3"	CMOS	IMX264	2448×2048	3.45×3.45	35 24
	VCXG-53.I	M C	1"	CMOS	PYTHON5000	2592×2048	4.8×4.8	28 23
	VCXG-124.I	M C	1.1"	CMOS	IMX304	4096×3000	3.45×3.45	15 9
Operating	VCXG-13.I.XT	M C	1/2"	CMOS	PYTHON1300	1280×1024	4.8×4.8	146 94
temperature -40 °C — 70 °C	VCXG-15.I.XT	M C	1/2.9"	CMOS	IMX273	1440×1080	3.45×3.45	121 79
40 € 70 €	VCXG-25.I.XT	M C	2/3"	CMOS	PYTHON2000	1920 × 1200	4.8×4.8	59 53
	VCXG-32.I.XT	M C	1/1.8"	CMOS	IMX265	2048 × 1536	3.45×3.45	56 39
	VCXG-51.I.XT	M C	2/3"	CMOS	IMX264	2448 × 2048	3.45×3.45	35 24
	VCXG-53.I.XT	M C	1"	CMOS	PYTHON5000	2592×2048	4.8×4.8	28 23
	VCXG-124.I.XT	M C	1.1"	CMOS	IMX304	4096×3000	3.45×3.45	15 9
Precision Time	VCXG-15.I.PTP	M C	1/2.9"	CMOS	IMX273	1440×1080	3.45×3.45	121 79
Protocol IEEE 1588	VCXG-32.I.PTP	M C	1/1.8"	CMOS	IMX265	2048 × 1536	3.45×3.45	56 39
	VCXG-51.I.PTP	M C	2/3"	CMOS	IMX264	2448 × 2048	3.45×3.45	35 24
	VCXG-124.I.PTP	M C	1.1"	CMOS	IMX304	4096×3000	3.45×3.45	15 9

Mono | Color Sensor Type

- The need for cooling and heating measures is reduced thanks to the operating temperature range of -40 °C to 70 °C
- Integrated lighting controller with brightness control reduces system costs
- Varied accessories offer flexible solutions for individual applications in the food, beverage, and pharmaceutical industry



¹⁾ GigE Vision®: Burst Mode (image acquisition in the camera's internal memory) | interface

CX.I cameras housing accessories

Tough and robust — flexible protection for reliable inspections in rough environments.

Thanks to their specifically developed housing accessories, the CX.I cameras can be quickly turned into highly robust cameras with the protection class IP 54/65/67 or IP 69K for sensitive areas in the automation sector, as well as in the food, beverage, and pharmaceutical industry.

The flexible design offers the right version for any application area, with an optimal price/performance ratio and surfaces that resist intensive cleaning, do not give dirt traps a chance, and minimize the adhesion of product residues.





Technical highlights

- Round hard-anodized housing prevents dirt traps
- Stainless steel housing with a washdown design for splash and product contact zones
- Patented modular tube system flexibly protects lenses with different lengths

	Base set	Thread tube	Cover glass tube	Extension rings	Material
IP 65/67 protection	_	M47	acrylic glass laminated safety glass 1)	6 mm 12 mm 36 mm	aluminum, hard-anodized
	_	M62	acrylic glass laminated safety glass 1)	6 mm 12 mm 36 mm	aluminum, hard-anodized
IP 65/67 protection, round	Base set A	M62	acrylic glass laminated safety glass 1)	6 mm 12 mm 36 mm	aluminum, hard-anodized
IP 69K protection	Base set B	M60	acrylic glass	_	stainless steel

¹⁾ chemically strengthened alumino-silicate glass SCHOTT Xensation® with high scratch, impact and fracture resistance for demanding applications

- Specially developed housing components with an optimal price/performance ratio for the automation, food, beverage, and pharmaceutical industry
- Long-term stable image acquisition thanks to the optimal thermal harmonization of camera and housing
- Developed in accordance with EHEDG guidelines for maximum reliability in hygienic areas



LX series

High-resolution, fast cameras for precise inspections with a high production throughput.

The cameras of the LX series are the ideal basis for demanding inspection tasks with high requirements, both on the precision of image acquisition and the throughput. With excellent image quality, outstanding sensitivity, low dark noise, and a large dynamic range, they reliably capture high-speed processes.

Technical highlights

- Burst Mode and integrated image memory
- Multi ROI and Multi I/O, as well as PoE/PoCL
- Lens mount for M58, M42, F-mount, C-mount
- Models with 3D laser triangulation and JPEG image compression







		Model	Mono Color	Sensor Type	Sensor	Resolution [px]	Pixel Size [µm]	Full Frames [fps] 1)
GigE	Vision®	LXG-20	M C	2/3" CMOS	CMV2000	2048 × 1088	5.5 × 5.5	337 111
60 ×	$60 \times 57 \text{ mm}$	LXG-40	M C	1" CMOS	CMV4000	2048 × 2048	5.5 × 5.5	180 59
		LXG-80	M C	4/3" CMOS	CMV8000	3360 × 2496	5.5 × 5.5	61 29
		LXG-120	M C	APS-C CMOS	CMV12000	4096 × 3072	5.5 × 5.5	50 19
		LXG-200	M C	35 mm CMOS	CMV20000	5120 × 3840	6.4×6.4	32 12
		LXG-250	M C	APS-H CMOS	PYTHON 25K	5120 × 5120	4.5 × 4.5	32 9
		LXG-500	M C	35 mm CMOS	CMV50000	7920 × 6004	4.6 × 4.6	15 5
	Near infrared	LXG-20NIR	M -	2/3" CMOS	CMV2000	2048 × 1088	5.5 × 5.5	337 111
	range	LXG-40NIR	M -	1" CMOS	CMV4000	2048 × 2048	5.5 × 5.5	180 59
	3D laser	LXG-20.3D	M -	2/3" CMOS	CMV2000	2048 × 1088	5.5 × 5.5	338 56
	triangulation	LXG-120.3D	M -	APS-C CMOS	CMV12000	4096 × 3072	5.5 × 5.5	60 9
	JPEG-	LXG-20.JP	M C	2/3" CMOS	CMV2000	2048 × 1088	5.5×5.5	140 56
	image compression	LXG-40.JP	M -	1" CMOS	CMV4000	2048 × 2048	5.5 × 5.5	74 29
		LXG-250.JP	M -	APS-H CMOS	PYTHON 25K	5120 × 5120	4.5 × 4.5	10 4
Cam	era Link®	LXC-20	M C	2/3" CMOS	CMV2000	2048 × 1088	5.5×5.5	337
60 ×	60 × 46 mm	LXC-40	M C	1" CMOS	CMV4000	2048 × 2048	5.5 × 5.5	180
	LXC-120	M C	APS-C CMOS	CMV12000	4096 × 3072	5.5 × 5.5	63	
		LXC-200	M C	35 mm CMOS	CMV20000	5120 × 3840	6.4×6.4	32
		LXC-250	M C	APS-H CMOS	PYTHON 25K	5120 × 5120	4.5 × 4.5	32
		LXC-500	M C	35 mm CMOS	CMV50000	7920 × 6004	4.6 × 4.6	15

 $^{^{\}scriptscriptstyle 1)}$ GigE Vision®: Burst Mode (image acquisition in the camera's internal memory) | interface

- With a resolution of up to 48 megapixel, the finest details are reliably detected even in high-speed applications
- Outstanding sensitivity and excellent image quality allow precise, long-term stable evaluations
- Data amount and system costs are reduced by the fast and precise
 3D laser triangulation as well as JPEG image compression



LXT cameras

Robust 10 GigE cameras for fast image transfer and easy integration.

The LXT cameras combine a high bandwidth of 1.1 GB/s with an easy and cost-effective integration with long cable lengths for copper and even up to 10 km for fiber optic cables — without the need for frame grabbers or media converters. In addition, they are equipped with liquid lens support, 4 power outputs and high-performance features such as sequencer, Burst Mode, and the Precision Time Protocol IEEE 1588, which all support solutions for individual applications.

Baumer



Technical highlights

- 10GBase-T for copper cables or SFP+ slot for optical cables
- 4 power outputs with max. 120 W (max. 48 V / 2.5 A)
- Prepared for IP 65/67 protection with optional patented modular tube system
- Liquid lens support, RS232
- Exposure times from 1 μs

	Model	Mono Color	Sensor Type	Sensor	Resolution [px]	Pixel Size [µm]	Full Frames [fps] 1)
10 GigE Vision®	VLXT-06.14)	M -	1/1.7" CMOS	IMX426	816 × 624	9 × 9	1594 1594
$60 \times 60 \times 100 \text{ mm}$	VLXT-17.I 4)	M -	1.1" CMOS	IMX425	1600 × 1100	9 × 9	662 662
	VLXT-18.I 4)	M -	1.1" CMOS	IMX432	1600 × 1100	9 × 9	98 98
	VLXT-28.13)	M -	2/3" CMOS	IMX421	1920 × 1464	4.5×4.5	412 411
	VLXT-31.I	M C	1/1.8" CMOS	IMX252	2048 × 1536	3.45×3.45	216 216
	VLXT-50.I	M C	2/3" CMOS	IMX250	2448 × 2048	3.45×3.45	163 163
	VLXT-71.I ³⁾	M C	1.1" CMOS	IMX420	3200×2200	4.5×4.5	208 174
	VLXT-90.I	M C	1" CMOS	IMX255	4096 × 2160	3.45×3.45	95 95
	VLXT-123.I	M C	1.1" CMOS	IMX253	4096 × 3000	3.45×3.45	69 69
SFP+ Slot for	VLXT-31.FO	M -	1/1.8" CMOS	IMX252	2048 × 1536	3.45×3.45	217 217
optical cables ²⁾	VLXT-50.FO	M C	2/3" CMOS	IMX250	2448 × 2048	3.45 × 3.45	163 163
	VLXT-90.FO	M -	1" CMOS	IMX255	4096 × 2160	3.45 × 3.45	95 95
	VLXT-123.F0	M -	1.1" CMOS	IMX253	4096 × 3000	3.45×3.45	69 69

¹⁾ GigE Vision: Burst Mode (image acquisition in the camera's internal memory) | interface ²⁾ camera dimensions 60 × 60 × 80 mm ³⁾ available Q2/2020 ⁴⁾ available Q3/2020

- Recognition of finest details in high-speed applications thanks to the excellent image quality with low noise and a dynamic range of more than 82 dB (HDR)
- 10 GigE Vision® for continuously fast image transfer at 1.1 GB/s and easy integration without special frame grabbers
- Bridging of large distances up to 10 km thanks to fiber-optic cables
- Liquid lens support and 4 power outputs for efficient applications



QX series

High-speed cameras with 8 GB internal memory for recording short image sequences.

The QX cameras are the optimal choice for applications that have to capture short image sequences fast and with a high resolution of 12 megapixel. This allows you to better understand and analyze your processes.

Thanks to the 8 GB internal image memory, 2 seconds can be recorded at 335 frames/s and 12 megapixel resolution. With a ROI (region of interest) of 1 megapixel, the high-performance 10 GigE interface supports continuous transfer with 1000 frames/s.





Technical highlights

- 8 GB internal image memory with dynamic memory management
- Record of up to 4 seconds
- Extensive bandwidth of 1.1 GB/s via 10 GigE Vision®

	Model	Mono Color	Sensor Type	Sensor	Resolution [px]	Pixel Size [µm]	Full Frames [fps] 1)
10 GigE Vision®	VQXT-120.HS	M C	APS-C CMOS	CMV12000	4096 × 3068	5.5 × 5.5	335 92
$70 \times 70 \times 100 \text{ mm}$							

¹⁾ image acquisition in the camera's internal memory | interface (10 GigE)

- Recording of short image sequences of high-speed processes with a high precision of 12 megapixel and 335 frames/s
- Flexible adjustment of the recording duration thanks to the
 8 GB image memory with dynamic memory management
- Cost-effective integration and short transmission and response times thanks to the 10 GigE interface



EX series

Focus on the essential: small, high-performance cameras with high Baumer quality at a low price.

Their focus on the essential, standard-compliant basic functionalities make the EX cameras ideally suited for many cost-sensitive standard macine vision applications. In combination with the CS mount, this allows you to lower your system costs in every aspect.







Technical highlights

- Robust 29 × 29 mm metal housing
- M3 mounts at each side
- 4-pin M8 connector
- GigE power supply: external 12 24 V

		Model	Mono Color	Sensor Type	Sensor	Resolution [px]	Pixel Size [µm]	Full frames [fps]
GigE	Vision [®]	VEXG-02	M C	1/4" CMOS	PYTHON300	640 × 480	4.8×4.8	217
29 ×	29 × 49 mm	VEXG-13	M C	1/2" CMOS	PYTHON1300	1280 × 1024	4.8×4.8	61
		VEXG-25	M C	2/3" CMOS	PYTHON2000	1920 × 1200	4.8×4.8	41
	Rolling shutter and	VEXG-52.R	M C	1/2.5" CMOS	MT9P031	2592 × 1944	2.2 × 2.2	14
global reset shutter	VEXG-100.R	M C	1/2.3" CMOS	MT9J003	3856×2764	1.67×1.67	7	
USB3	Vision [®]	VEXU-24	M C	1/1.2" CMOS	IMX249	1920 × 1200	5.86×5.86	38

 $29 \times 29 \times 38 \text{ mm}$

- Latest CMOS sensors for future-proof image processing applications
- CS-mount allows the use of cost-effective lenses for lower system costs
- Precise image analysis thanks to the industrial design up to 65 °C



Customer-specific products for your applications.

When standard cameras reach their limits, we can develop customized image processing components for your applications — starting with the simple adaptation of our industrial cameras, through the complete development of an OEM product, to modifications of our software.

Your benefits

- Our know-how: you gain competitive advantage and save time
- Our practice-proven technologies: reliable solutions and investment security
- Our best price-performance ratio: cost reduction and profitability improvement

Made to match: modification of standard cameras.

Perfectly tailored to your application, we can modify our cameras and thus create the right component for your system. This covers:

- Modification of hardware (e.g. adjustment of mechanical and electrical interfaces)
- Firmware adaptation (e.g. image preprocessing)
- Branding and labeling (e.g. application of trademarks)

Tailor-made for you: OEM development.

To meet your requirements, we develop OEM components with an optimum price-performance ratio. Our range of services covers:

- Development and production of image processing components
- Complete design of mechanical systems, hardware and software
- Long-term availability

Individually adapted: software & algorithms.

We can offer you different software solutions for optimum system performance, namely:

- Camera integration and image preprocessing with the Baumer GAPI SDK for Windows®, Linux® and Linux® ARM®
- FPGA-based image processing for image enhancement or data reduction in real time
- DSP-/x86-/ARM®-based image processing algorithms







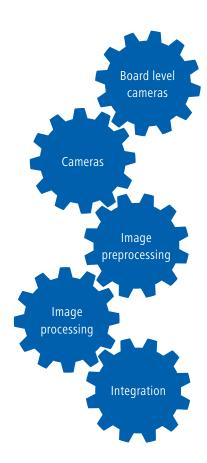
Precisely implemented embedded vision.

For the realization of your embedded vision application, we can offer you a large product portfolio and customer-specific products with long-term availability. In addition, the experienced staff at our Baumer Solution Center can support you with competent advice and feasibility analyses.



Your individual application — our versatile range of products.

- High flexibility in small spaces:
 Flexible integration (MX series), for example in applications in medical technology, laboratory automation or in the retail trade
- Large camera portfolio for many industries:
 Compact cameras (CX and LX series) with optional IP 65/67 protection class for applications in mechanical engineering, in the electronics industry, for traffic monitoring, or in microscopy
- Real-time behavior without additional system components:
 FPGA-based real-time image processing (LX Visual Applets cameras)
 for image enhancement or data reduction, for example in the pharmaceutical, beverages or packaging industry
- Powerful algorithms can be used flexibly on the latest processors:
 Patented Baumer FEX® image processor and powerful
 DSP-/ARM®-based algorithms in VeriSens® vision sensors
- Quickly and easily integrated:
 Standard-compliant interfaces, protocols (e.g. real-time Ethernet) and flexible software integration under Windows[®], Linux[®] or Linux[®] ARM[®] (Baumer GAPI SDK) together with our accessories and starter kits



- Optimum price-performance ratio for series-type applications
- Long-term availability of customer-specific image processing components
- Support from the Baumer Solution Center
- Easy global procurement and competent support thanks to worldwide presence of Baumer



Intelligent software integration.

The Baumer GAPI and Camera Link® SDK offer you powerful software development kits (SDK) with a generic application programming interface (API) for the easy, quick, and platform-independent integration of our cameras into your application and software environment.

		GAPI SDK v2.x	Camera Link® SDK¹)
Interfaces	GigE / 10 GigE / Dual GigE		_
	USB 3.0		_
	Camera Link®	_	•
Hardware platforms	x86/x64 Linux® ARM®	- -	• -
Operating systems	Windows® 7 8 10	- - -	• • -
	Linux® (Debian® / Ubuntu® / Fedora® / openSUSE®)	•	_
Programming languages	C++ C#	• •	• -

¹⁾ For LX cameras with Camera Link[®]. Other Baumer cameras with Camera Link[®] run with GAPI SDK v1.7.1.



Download
Software development kits
www.baumer.com/cameras/SDK

Baumer GAPI SDK.

Fully supporting GenICam™ and GenTL, the Baumer GAPI SDK ensures flexible and easy camera integration. Numerous programming examples and documentations as well as varied options for testing and visualization of the Camera Explorer ease integration even further.

For embedded vision applications with Linux® ARM®-based systems, the SDK features several standard and basic packages to utilize the manufacturer evaluation kit's respectively own software designs.

Baumer Camera Link® SDK.

The Camera Link® cameras of the LX series feature GenCP (Generic Control Protocol) for convenient and quick configuration. Increasingly supported by frame grabber manufacturers, the need for an additional SDK will be eliminated. Alternatively, the Baumer Camera Link® SDK may also be used for evaluation and integration. It includes a configuration tool to setup and test all camera functions and to use extended features such as events. The camera can be conveniently integrated into your software environment based on GenICam™ reference implementation.



Flexibility by compatibility.

Every task in image processing is unique and imposes individual requirements on both camera and related machine vision software. We meet them all.

Flexibility by standard compliance.

Hassle-free compatibility of GenlCam[™], the Baumer GAPI generic application programming interface, together with standard-optimized drivers for GigE Vision[®], USB3 Vision[™] and Camera Link[®] simplify camera integration and allow for drop-in replacement across all series.













Third-party software support.

Full compliance to all relevant standards in camera engineering and development, regular compatibility tests and the close cooperation with our software partners give you the freedom to implement user-specific third party software and ensure trouble-free integration of our cameras in any of your application tasks.

Third-party software 1):



































Software partnerships 2):







¹⁾ The list informs you which third party software is compatible with Baumer industrial cameras. The list neither claims to be complete nor includes any recommendation for a specific provider.

²⁾ Software support of individual models may be provider-specific and is recommended for corresponding validation.

Making it all easy.

We provide you with everything you need to integrate our cameras quickly and easily into your systems: From proper network components and accessories up to individual Starter Kits, you will have everything that's necessary.

Matching accessories for your system.

There is more to an image processing system than just a camera: cables, PCI interface cards, filters, adapters and mountings or lenses. We help you find the accessories that match your application and provide you with a comprehensive range of cross-interface accessories that are optimally harmonized. Since a system is only as reliable as its individual components, you can be sure our components have undergone comprehensive testing and inspection — for long-term longevity and reliability in the image processing application.

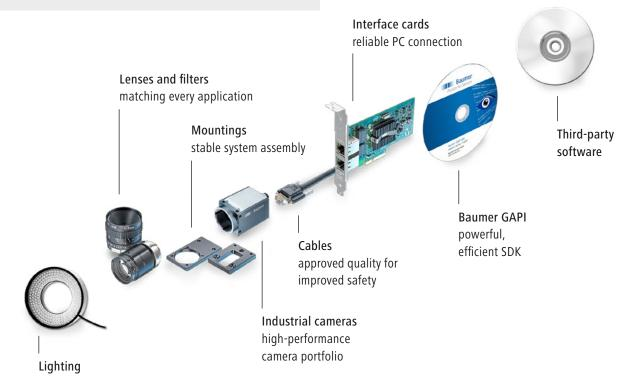
Starter Kits: Just unpack and go.

Our Starter Kits are individually compiled to match the related camera series and will support you in evaluating a camera. You can focus entirely on the solution while we provide you with everything required for set up — from cable to mountings on to software.





Your Starter Kit Request your individual Starter Kit today: www.baumer.com/vision/StarterKits



Proven cameras with long-term availability.

Baumer produces all industrial cameras in-house — giving you top product quality and maximum supply reliability. We thus also ensure the long-term availability of our proven camera series, which are deployed all around the world in countless applications. Rely on us — for years to come!



	Model	Mono Color	Sensor Type	Sensor	Resolution [px]	Pixel Size [µm]	Full Frames [fps]
VisiLine® series							
GigE Vision®	VLG-22	M C	2/3"CMOS	CMV2000	2040 × 1084	5.5 × 5.5	55
	VLG-23	M C	1/1.2"CMOS	IMX174	1920 × 1200	5.86 × 5.86	53
	VLG-24	M C	1/1.2"CMOS	IMX249	1920 × 1200	5.86 × 5.86	38
	VLG-40	M C	1"CMOS	CMV4000	2040 × 2044	5.5 × 5.5	29
IP 65/67	VLG-22.I	M C	2/3"CMOS	CMV2000	2040 × 1084	5.5 × 5.5	55
cameras	VLG-23.I	M C	1/1.2"CMOS	IMX174	1920 × 1200	5.86 × 5.86	53
	VLG-40.I	M C	1"CMOS	CMV4000	2040 × 2044	5.5 × 5.5	29
MX-Serie							
GigE Vision®	MXGC03	M C	1/3"CMOS	CMV300	640 × 480	7.4 × 7.4	376
	MXGC20	M C	2/3"CMOS	CMV2000	2040 × 1084	5.5 × 5.5	55
	MXGC40	M C	1"CMOS	CMV4000	2040 × 2044	5.5 × 5.5	29
HX series							
GigE Vision®	HXG20	M C	2/3"CMOS	CMV2000	2048 × 1088	5.5 × 5.5	337 105 1)
	HXG40	M C	1"CMOS	CMV4000	2048 × 1088	5.5×5.5	180 56 1)
Near Infrared	HXG20NIR	M -	2/3"CMOS	CMV2000	2048 × 1088	5.5 × 5.5	337 105 1)
Range	HXG40NIR	M -	1"CMOS	CMV4000	2048 × 1088	5.5 × 5.5	180 561)
Camera Link®	HXC20	M C	2/3"CMOS	CMV2000	2048 × 1088	5.5 × 5.5	337
	HXC40	M C	1"CMOS	CMV4000	2048 × 1088	5.5 × 5.5	180
Near Infrared	HXC20NIR	M -	2/3"CMOS	CMV2000	2048 × 1088	5.5 × 5.5	337
Range	HXC40NIR	M -	1"CMOS	CMV4000	2048 × 1088	5.5 × 5.5	180
LX VisualApplets ca	ımeras						
GigE Vision®	LXG-20.P	- C	2/3" CMOS	CMV2000	2048 × 1088	5.5 × 5.5	140 562)
	LXG-20.PS	M -	2/3" CMOS	CMV2000	2048 × 1088	5.5 × 5.5	338 56 2)
	LXG-40.P	M -	1" CMOS	CMV4000	2048 × 2048	5.5 × 5.5	74 29 2)
	LXG-120.P	M -	APS-C CMOS	CMV12000	4096 × 3072	5.5 × 5.5	25 9 2)
	LXG-120.PS	M -	APS-C CMOS	CMV12000	4096 × 3072	5.5 × 5.5	60 9 2)
	LXG-200.P	M -	35 mm CMOS	CMV20000	5120 × 3840	6.4 × 6.4	16 62)

¹⁾ Burst Mode (image acquisition in the camera's internal memory) | interface ²⁾ Image acquisition and evaluation with *VisualApplets* | interface

Worldwide presence.



Algeria Cameroon Côte d'Ivoire Egypt Morocco Réunion South Africa Brazil Canada Colombia Mexico United States Venezuela Bahrain China India Indonesia Israel Japan Kuwait Malaysia Oman Philippines Qatar Saudi Arabia Singapore South Korea Taiwan Thailand UAE

Europe Austria Belgium Bulgaria Croatia Czech Republic Denmark Finland France Germany Greece Hungary Italy Malta Martinique Netherlands Norway Poland Portugal Romania Russia Serbia Slovakia

Slovenia Spain Sweden Switzerland

Turkey United Kingdom Oceania Australia New Zealand



For more information about our worldwide locations visit:

www.baumer.com/worldwide



Baumer Group
International Sales

P.O. Box \cdot Hummelstrasse 17 \cdot CH-8501 Frauenfeld Phone +41 (0)52 728 1122 \cdot Fax +41 (0)52 728 1144 sales@baumer.com \cdot www.baumer.com

Represented	by:	

VisiLine® and VeriSens® are registered trademarks of the Baumer Group. All other product names are trademarks of the respective owners. The information provided in this document is not binding and for informational purposes only. Technical modifications and errors reserved. 05/20 No. 11228587